

GAUTENG DEPARTMENT OF EDUCATION PROVINCIAL EXAMINATION JUNE 2016 GRADE 11

MATHEMATICS (Second Paper)

TIME: 2 hours

MARKS: 100

9 pages + 2 diagram sheets

GAUTENG DEPARTMENT OF EDUCATION PROVINCIAL EXAMINATION

MATHEMATICS (Second Paper)

TIME: 2 hours

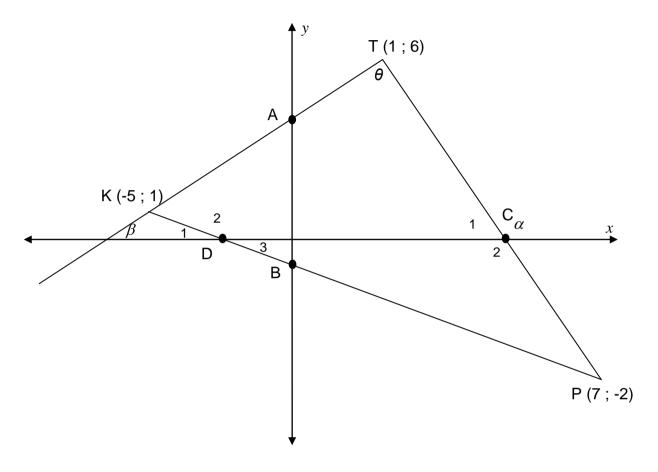
MARKS: 100

INSTRUCTIONS AND INFORMATION

Read the following instructions carefully before answering the questions.

- 1. This question paper consists of **7** questions. Answer ALL the questions.
- 2. Number your answers according to the numbering of the questions in the question paper.
- 3. Use an approved scientific calculator (non-programmable and non-graphical), unless stated otherwise.
- 4. Round-off the final answer correct to 2 decimal places, unless instructed otherwise.
- 5. Show ALL calculations, diagrams, graphs, etc. that you have used to determine your answers.
- 6. Answers only will not necessarily be awarded full marks.
- 7. Diagrams are NOT necessarily drawn to scale.
- 8. Reasons must accompany statements made in Questions 5, 6 and 7.
- 9. It is in your interest to write legibly (in blue ink) and present all answers neatly and logically.
- 10. Use the diagram sheets on Pages 10 and 11 for additional constructions and labelling . (SUBMIT these sheets with your ANSWER BOOK.)

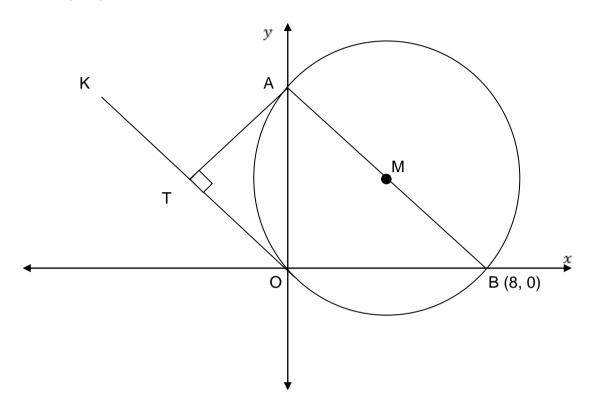
In the diagram below, K(-5; 1), P(7; -2) and T(1; 6) are the vertices of Δ KTP. A and B are points on the *y*-axis and C and D are points on the *x*-axis.



- 1.1 Calculate the length of KT. (Leave the answer in simplest surd form.) (3)
- 1.2 Determine the equation of line KP in the form y = mx + c. (3)
- 1.3 Calculate the length of AB. (4)
- 1.4 Calculate the size of KTP. (6)

[16]

In the diagram below, the circle with centre $\,M\,$ passes through the origin. AB is the diameter of the circle with $\,B(8\,;0)$.



- 2.1 Calculate the *x*-co-ordinate of Point M. (4)
- Calculate the co-ordinates of Point A, the other y-intercept of the circle with centre M(4; 2). (3)
- 2.3 Determine the equation of the line OK which is parallel to AB. (3)
- 2.4 Determine the *x*-co-ordinate of T which lies on line OK, such that AT is the shortest distance from A to line OK. (4)

[14]

MATHEMATICS (Second Paper)	Grade 11	5
-------------------------------	----------	---

- 3.1 If $13\sin\alpha = -5$ and $\tan\alpha > 0$, use a diagram to evaluate: $3\cos\alpha$. (5)
- 3.2 Simplify the following expressions **without** the use of a calculator.

3.2.1
$$\frac{\sin(\theta - 180^{\circ}) \cdot \tan(360^{\circ} - \theta) \cdot \sin(90^{\circ} - \theta)}{\cos^{2}(\theta + 180^{\circ})}$$
 (6)

3.2.2
$$\frac{\sin 210^{\circ}.\cos 400^{\circ}}{\sin (-50^{\circ}).\cos 120^{\circ}}$$
 (6)

- 3.3 If $(4 \theta 8) \sin 30^\circ = (\theta^3 8)$ and $(\theta^2 + 2\theta + 4) = 2$, determine the value of $\tan 240^\circ$ without the use of a calculator. (5)
- 3.4 3.4.1 Prove that : $\frac{1}{\tan \alpha} (\sin \alpha \tan \alpha + \cos \alpha) = \frac{1}{\sin \alpha}$ (4)
 - 3.4.2 Determine for which value(s) of α is:

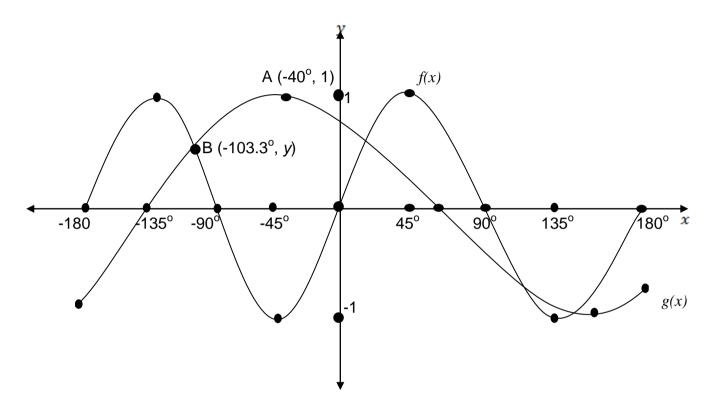
$$\frac{1}{\tan \alpha} (\sin \alpha \tan \alpha + \cos \alpha) \text{ undefined for } \alpha \in [0^{\circ}; 360^{\circ}].$$
 (2)

[28]

MATHEMATICS (Second Paper)	Grade 11	6
-------------------------------	----------	---

The sketch below shows the graphs of:

$$f(x) = \sin ax$$
 and $g(x) = \cos(x + \theta)$, for $x \in [-180^{\circ}; 180^{\circ}]$



4.1 Determine the period of
$$f(x) = \sin ax$$
 (1)

4.2 Write down the range of
$$g(x) = \cos(x + \theta)$$
. (2)

4.3 Write down the values of
$$\theta$$
 and a . (2)

4.4 Calculate the value of:
$$g(180^{\circ})$$
. (1)

4.5 Determine the values of x, if $x \in [0^{\circ}; -180^{\circ}]$ for which:

$$4.5.1 f(x) - g(x) > 0 (2)$$

4.5.2
$$g(x).f(x) \ge 0$$
 (2)

4.6 Determine the minimum value of:
$$3^{\cos(90^{\circ}-2x)}$$
 (2) [12]

MATHEMATICS (Second Paper)	Grade 11	7
-------------------------------	----------	---

STATEMENTS AND REASONS ARE REQUIRED WHEN ANSWERING QUESTIONS 5, 6 AND 7.

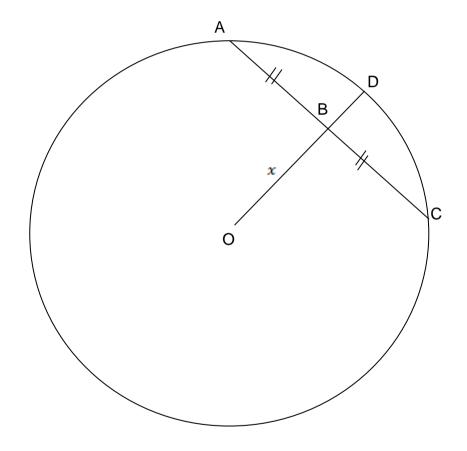
Diagram sheets are provided on Pages 10 and 11 to assist you.

QUESTION 5

5.1 Complete:

The line drawn through the centre of a circle to the midpoint of a chord is ... (1)

In the diagram below, AC is a chord of the circle with centre O. AC = 48 cm, BD = 16 cm and OB = x. B is the midpoint of line AC.



5.2.1 Calculate the length of AD. (2)

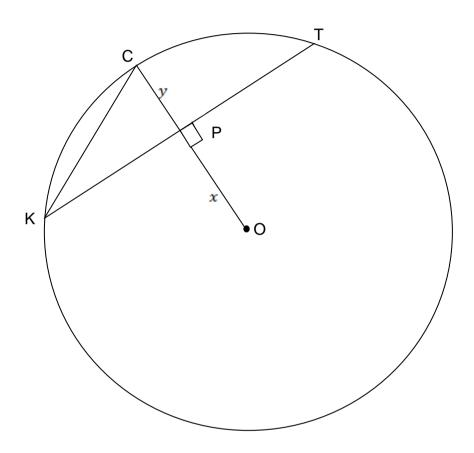
5.2.2 Determine the length of OD in terms of x. (1)

5.2.3 Determine the numerical value of x. (4)

[8]

MATHEMATICS (Second Paper)	Grade 11	8
-------------------------------	----------	---

In the diagram below, KT is a chord of Circle O. OC is drawn perpendicular to KT and cuts KT at P. OP = x and PC = y.



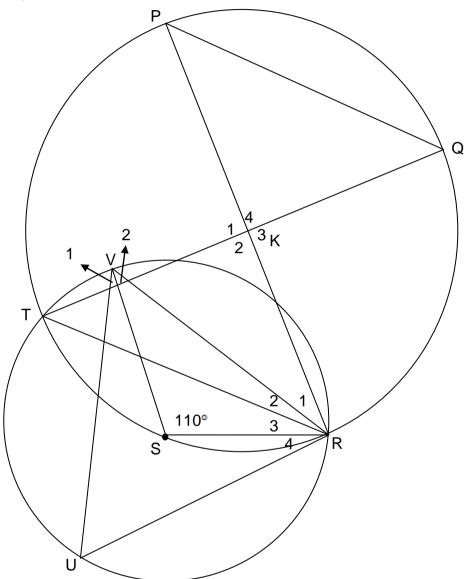
6.1 Determine PT in terms of KT. (2)

6.2 Prove that: $KC^2 = 2xy + 2y^2$ [8]

MATHEMATICS (Second Paper)	Grade 11	9
----------------------------	----------	---

In the accompanying figure, V and U are points on the smaller circle with centre S. T and R are the points of intersection of the two circles. PR and TQ are chords of the larger circle.

 \hat{VSR} = 110°; $\hat{R}_{_3}$ = 20° and $\hat{R}_{_1}$ = 30°



Calculate:

$$\hat{\mathbf{U}}$$
 (2)

$$\hat{V}_2 \qquad \hat{V}_2 \qquad (3)$$

$$\hat{Q}$$
 (3)

7.4 Given that
$$\hat{K}_2 = 90^{\circ}$$
, calculate \hat{P} . (4)

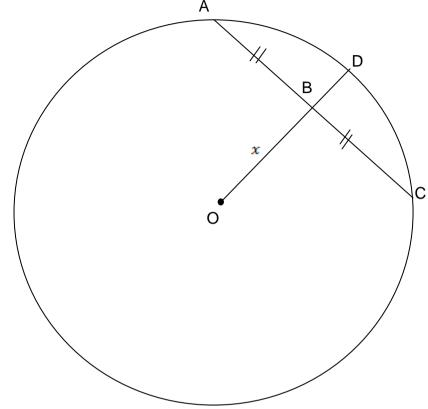
TOTAL: 100

MATHEMATICS	Grade 11	10
(Second Paper)		

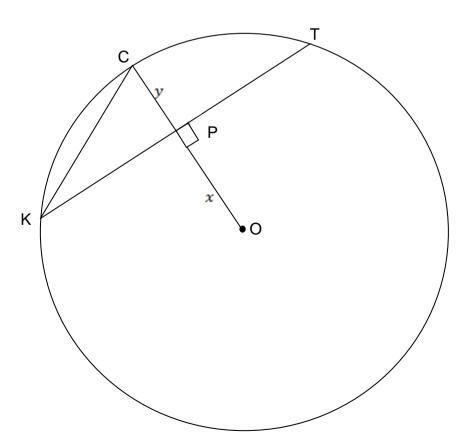
DIAGRAM SHEET 1

Name :_____ Grade: 11____

QUESTION 5



QUESTION 6



MATHEMATICS	Grade 11	11
(Second Paper)		

DIAGRAM SHEET 2

Name :	Grade: 11

QUESTION 7

